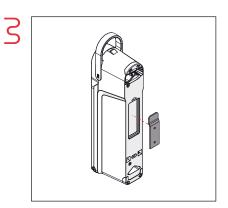


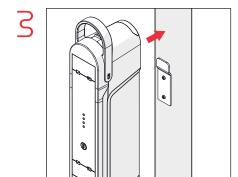
- 1. Identify location on leg
- 2. Mark pilot holes with pen
- 3. Drill holes in leg



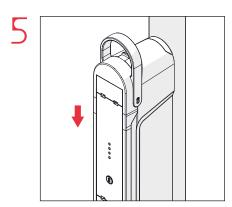
Screw Q-clip in place



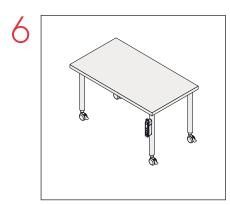
Align Q-clip with recess in the Qikpac



Slot over the Q-clip



Slide down



Your battery powered Kite table is ready to go